LIONTRUST
SUSTAINABLE
FUTURE
MANAGED FUND

Fund sustainability and impact report: Q2, 2020





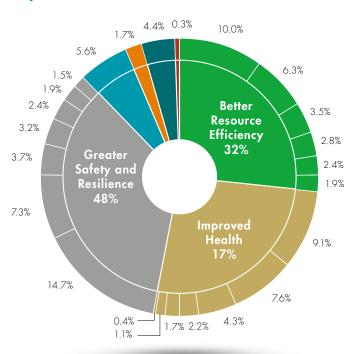
investment trends	3-4
Alignment with UN Sustainable Development Goals	Ĺ
Assessment of how sustainable companies are: Sustainability Matrix Rating	ć
Climate change: portfolio data on carbon, solutions and fossil fuels	7
Weight of holdings owning fossil fuels	3
Fund holdings	9-14

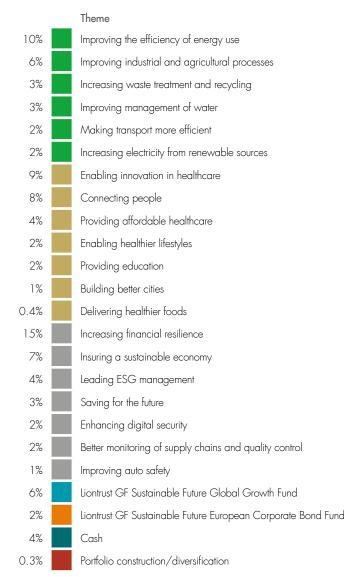


Exposure to positive sustainability investment trends

We look to invest in companies which are making a positive contribution to our economy by making our economy either cleaner, healthier or safer. Exposure to 20 of our 20 investment themes investment themes is shown below.





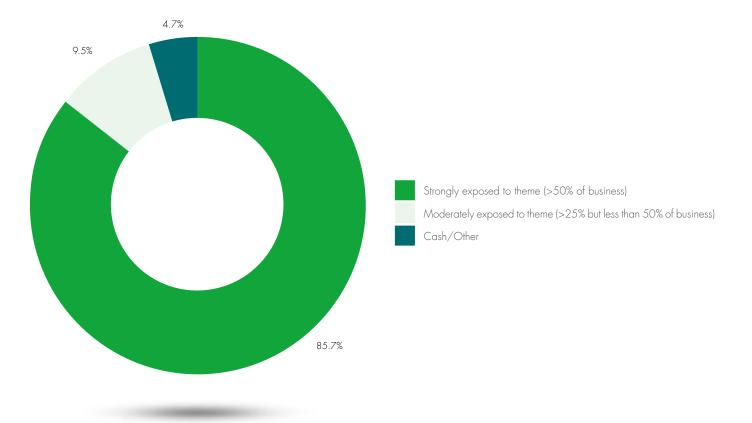


Exposure to positive sustainability investment trends

Sustainable investment themes: how much of business is exposed

This analysis shows what proportion of the company is exposed to the sustainable investment themes: 85.7% of the fund is invested in companies that are strongly exposed to the positive investment theme with more than 50% of the business exposed to the theme;

9.5% of the fund is invested in companies that are moderately exposed to the positive investment theme with between 25% and 50% of the business exposed to the theme.



Alignment with UN Sustainable Development Goals

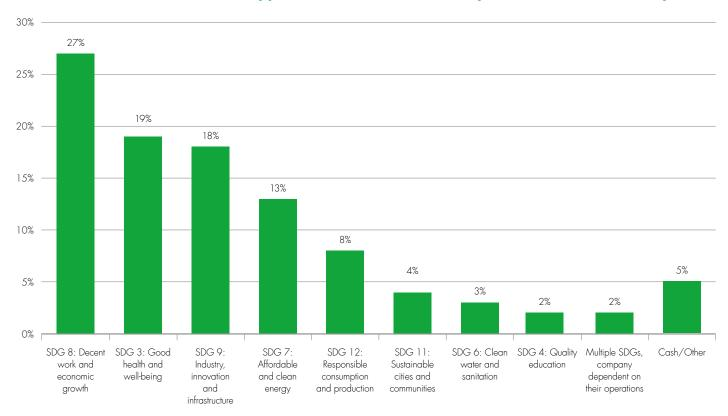
This analysis shows how the Sustainable investment themes are linked to the United Nations Sustainable Development Goals (SDGs).

All of the Sustainable investment themes are linked to SDGs and the underlying Key Performance Indicator they relate to have been identified in the SDG text. A more detailed discussion on impact and how the Sustainable investment themes are aligned with the SDG's is available in the SF Annual Review 2019 on pages 20-28: www.liontrust.co.uk/sustainable

The fund has most exposure to SDG 8: Decent work and economic growth (27%); SDG 3: Good health and well-being (19%); SDG 9: Industry, innovation and infrastructure (18%); and SDG 7: Affordable and clean energy (13%).

The fund is exposed to 8 of the 17 UN SDGs.

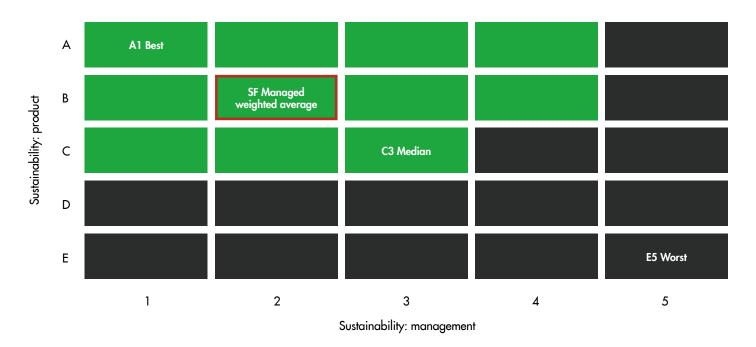
Sustainable investment themes mapped to UN Sustainable Development Goals (% of fund exposure)



Assessment of how sustainable companies are: Sustainability Matrix Rating

We assess every company using our proprietary Sustainability Matrix Rating which measures how sustainable the products and services are as well as how well they manage the material environmental, social and governance (ESG) matters related to their business.

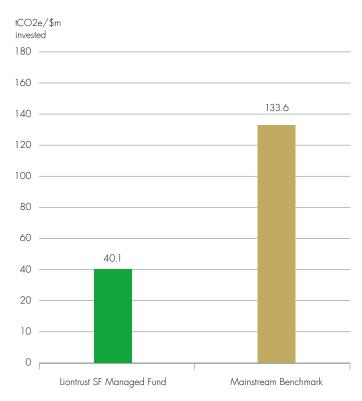
The weighted average Sustainability Matrix rating for the fund is B2 (marked in red in the figure below). This shows the fund is invested in companies whose products and services are more sustainable and whose management of ESG aspects of their business is better than the market it invests in. There are no companies in the fund which are rated in the ineligible grey area of the Sustainability matrix.



Climate change: portfolio data on carbon, solutions and fossil fuels

Carbon emissions of fund as compared to the conventional benchmark

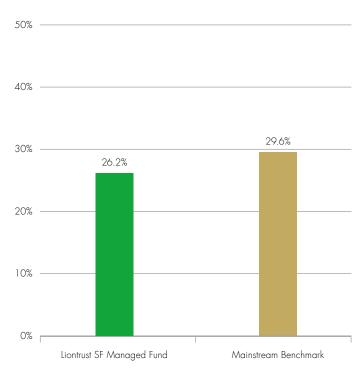
This analysis shows the investments in the fund emit 75% less carbon emissions (tCO2e) than the market it invests in.



Source: MSCI Carbon analytics as at 30 June 2020.

Companies offering clean technology solutions

This analysis shows that the fund holds 26.2% of companies which MSCI have determined are providing clean technology solutions helping reduce emissions. This is 3.4% less than the market this fund invests in



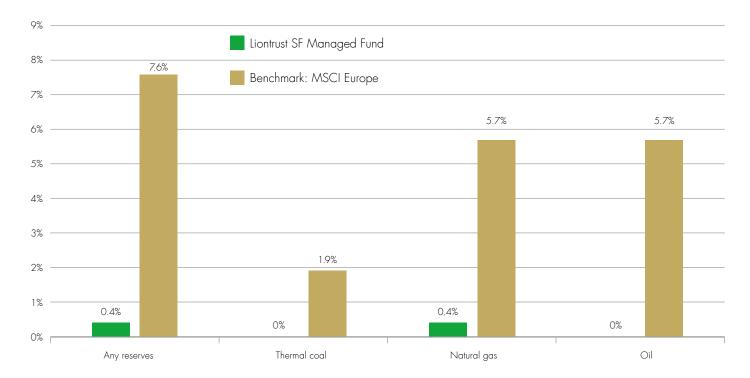
Source: MSCI Carbon Analytics as at 30 June 2020.

Weight of holdings owning fossil fuels

Weight of companies owning fossil fuel reserves

This analysis shows the fund has very low exposure to companies that own fossil fuel reserves: 0.4% exposure to any fossil fuel reserves; 0% exposure to thermal coal reserves; this 0.40% exposure is to natural gas reserves; and 0% exposure to oil reserves.

There is one company in the fund, SSE PLC, that owns any fossil fuels but this is a very small part of their business (less than 5% of their sales) and their investments are focused on delivering ultra-low carbon electricity from renewables. Exposure to sales from fossil fuels in the fund is (<5% multiplied by 0.4%) which is insignificantly small.



Source: MSCI Carbon analytics and Liontrust as at 30 June 2020

Alphabetical list showing all holdings in the fund along with their sector, our Sustainability Matrix Rating and Sustainable Investment theme. The fund is invested in 135 companies.

Corporate Bond

Company name	Sector	Sustainability Matrix	Sustainable investment theme
ALLIANZ SE	Financials	B1	Insuring a sustainable economy
ANNINGTON FUNDING PLC	Financials	A3	Building better cities
ARGENTUM (SWISS RE LTD)	Financials	B1	Insuring a sustainable economy
ASSICURAZIONI GENERALI	Financials	В3	Insuring a sustainable economy
AT&T INC	Communication Services	В3	Connecting people
Aviva PLC	Financials	B2	Insuring a sustainable economy
AXA SA	Financials	B1	Insuring a sustainable economy
AXA SA	Financials	B1	Insuring a sustainable economy
BNP PARIBAS	Financials	B2	Increasing financial resilience
BRITISH TELECOM PLC	Communication Services	B2	Connecting people
CADENT FINANCE PLC	Utilities	B4	Improving the efficiency of energy use
CLARION FUNDING PLC	Financials	Al	Building better cities
CLOVERIE PLC ZURICH INS	Financials	B1	Insuring a sustainable economy
COMPASS GROUP PLC	Consumer Discretionary	C1	Leading ESG management
COVENTRY BLDG SOCIETY	Financials	B1	Increasing financial resilience
CPUK FINANCE LTD	Financials	B1	Enabling healthier lifestyles
DIRECT LINE INSURANCE GR	Financials	B4	Insuring a sustainable economy
DWR CYMRU FINANCING LTD	Utilities	A2	Improving management of water
DWR CYMRU FINANCING UK	Utilities	A2	Improving management of water
GLAXOSMITHKLINE CAPITAL	Health Care	A2	Providing affordable healthcare

Continues on the next five pages

Company name	Sector	Sustainability Matrix	Sustainable investment theme
HBOS CAPITAL FUNDING LP	Financials	B2	Increasing financial resilience
HSBC HOLDINGS PLC	Financials	C2	Increasing financial resilience
HSBC HOLDINGS PLC	Financials	C2	Increasing financial resilience
LEGAL & GENERAL GROUP	Financials	B1	Insuring a sustainable economy
LIBERTY LIVING FINANCE	Real Estate	A2	Providing education
LLOYDS BANK PLC	Financials	B2	Increasing financial resilience
LOGICOR 2019 1 UK	MBS	C3	Portfolio construction/diversification
MORRISON(WM)SUPERMARKETS	Consumer Staples	C3	Better monitoring of supply chains and quality control
MOTABILITY OPERATIONS GR	Financials	B2	Enabling healthier lifestyles
NATIONAL EXPRESS GROUP P	Industrials	A2	Making transport more efficient
NATIONWIDE BLDG SOCIETY	Financials	B1	Insuring a sustainable economy
NEXT PLC	Consumer Discretionary	C3	Better monitoring of supply chains and quality control
NGG FINANCE PLC	Utilities	B2	Improving the efficiency of energy use
OPTIVO FINANCE PLC	Financials	Al	Building better cities
ORANGE SA	Communication Services	В3	Connecting people
PENSION INSURANCE	Financials	B4	Insuring a sustainable economy
PENSION INSURANCE	Financials	B4	Insuring a sustainable economy
Phoenix Group Holdings	Financials	B4	Saving for the future
PRUDENTIAL PLC	Financials	B4	Insuring a sustainable economy
ROTHESAY LIFE	Financials	B2	Saving for the future
ROYAL BK SCOTLND GRP PLC	Financials	В3	Increasing financial resilience
ROYAL BK SCOTLND GRP PLC	Financials	В3	Increasing financial resilience
ROYAL BK SCOTLND GRP PLC	Financials	В3	Increasing financial resilience
SCOR SE	Financials	B2	Insuring a sustainable economy
SEVERN TRENT WATER UTIL	Utilities	A2	Improving management of water

Company name	Sector	Sustainability Matrix	Sustainable investment theme
SEVERN TRENT WATER UTIL	Utilities	A2	Improving management of water
SP TRANSMISSION PLC	Utilities	В3	Improving the efficiency of energy use
SSE PLC	Utilities	C3	Improving the efficiency of energy use
STAGECOACH GROUP PLC	Industrials	A2	Making transport more efficient
STANDARD CHARTERED PLC	Financials	C2	Increasing financial resilience
TELEFONICA EMISIONES SAU	Communication Services	B2	Connecting people
TESCO CORP TREASURY SERV	Consumer Staples	C3	Better monitoring of supply chains and quality control
Travis Perkins PLC	Industrials	C2	Building better cities
VERIZON COMMUNICATIONS	Communication Services	В3	Connecting people
Vodafone Group PLC	Communication Services	В3	Connecting people
Western power distributi	Utilities	B2	Improving the efficiency of energy use

Equity

Company name	Sector	Sustainability Matrix	Sustainable investment theme
3I GROUP PLC	Financials	Cl	Increasing financial resilience
Abcam PLC	Health Care	A2	Enabling innovation in healthcare
Adobe Systems Inc	Information Technology	B2	Leading ESG management
AJ Bell PLC	Financials	B2	Saving for the future
Alexion Pharmaceuticals Inc	Health Care	A3	Enabling innovation in healthcare
Alphabet Inc	Communication Services	В3	Providing education
American Tower Corp	Real Estate	В3	Connecting people
ANSYS Inc	Information Technology	B1	Improving industrial and agricultural processes
ASML Holding NV	Information Technology	A1	Improving the efficiency of energy use
Autodesk Inc	Information Technology	B1	Improving industrial and agricultural processes

Company name	Sector	Sustainability Matrix	Sustainable investment theme
Banca Generali SpA	Financials	C2	Saving for the future
Cadence Design Systems Inc	Information Technology	В3	Improving the efficiency of energy use
Cellnex Telecom SAU	Communication Services	В3	Connecting people
Charles Schwab Corp/The	Financials	В3	Saving for the future
COMPASS GROUP PLC	Consumer Discretionary	C1	Leading ESG management
Countryside Properties PLC	Consumer Discretionary	B2	Building better cities
Crest Nicholson Holdings plc	Consumer Discretionary	В3	Building better cities
Croda International PLC	Materials	B1	Improving the efficiency of energy use
CSL Ltd	Health Care	A2	Providing affordable healthcare
Daikin Industries Ltd	Industrials	B1	Improving the efficiency of energy use
DFS Furniture PLC	Consumer Discretionary	C2	Leading ESG management
DocuSign Inc	Information Technology	A3	Increasing waste treatment and recycling
Ecolab Inc	Materials	B2	Improving management of water
Eli Lilly & Co	Health Care	A2	Enabling innovation in healthcare
EQUINIX INC	Real Estate	B2	Connecting people
Ethical Property Co PLC/The	Real Estate	A2	Building better cities
First Republic Bank/CA	Financials	B1	Increasing financial resilience
GB Group PLC	Information Technology	B2	Increasing financial resilience
GlaxoSmithKline PLC	Health Care	A2	Providing affordable healthcare
Greencoat UK Wind PLC/Funds	Utilities	A3	Increasing electricity from renewable sources
GW Pharmaceuticals PLC	Health Care	A3	Enabling innovation in healthcare
Halma PLC	Information Technology	Al	Better monitoring of supply chains and quality control
Hargreaves Lansdown PLC	Financials	В3	Saving for the future
Helios Towers PLC	Communication Services	A4	Connecting people
Hella KGaA Hueck & Co	Consumer Discretionary	B4	Improving auto safety

Company name	Sector	Sustainability Matrix	Sustainable investment theme
Infineon Technologies AG	Information Technology	A2	Improving auto safety
Intertek Group PLC	Industrials	В3	Better monitoring of supply chains and quality control
Intuit Inc	Information Technology	B2	Increasing financial resilience
Intuitive Surgical Inc	Health Care	A3	Enabling innovation in healthcare
IP Group PLC	Financials	A3	Enabling innovation in healthcare
IQVIA Holdings Inc	Health Care	A3	Providing affordable healthcare
John Laing Group PLC	Industrials	A3	Increasing electricity from renewable sources
Kerry Group PLC	Consumer Staples	B2	Delivering healthier foods
Keyence Corp	Information Technology	В3	Improving industrial and agricultural processes
Kingspan Group PLC	Industrials	A1	Improving the efficiency of energy use
Legal & General Group PLC	Financials	B1	Insuring a sustainable economy
London Stock Exchange Group PL	Financials	B2	Increasing financial resilience
NASDAQ INC	Financials	C3	Increasing financial resilience
National Express Group PLC	Industrials	A2	Making transport more efficient
Oxford Biomedica PLC	Health Care	A3	Enabling innovation in healthcare
Palo Alto Networks Inc	Information Technology	A3	Enhancing digital security
Paragon Group of Cos PLC/The	Financials	C1	Leading ESG management
PayPal Holdings Inc	Information Technology	B2	Increasing financial resilience
PerkinElmer Inc	Health Care	A4	Enabling innovation in healthcare
Porvair PLC	Industrials	B2	Improving industrial and agricultural processes
PRUDENTIAL PLC	Financials	B4	Insuring a sustainable economy
Puma SE	Consumer Discretionary	C2	Enabling healthier lifestyles
Renewables Infrastructure Grou	Utilities	A2	Increasing electricity from renewable sources
Ringkjoebing Landbobank A/S	Financials	B1	Increasing financial resilience
Roche Holding AG	Health Care	A1	Enabling innovation in healthcare

Company name	Sector	Sustainability Matrix	Sustainable investment theme
Rockwell Automation Inc	Industrials	B2	Improving industrial and agricultural processes
Roper Technologies Inc	Industrials	B4	Making transport more efficient
salesforce.com inc	Information Technology	В1	Improving the efficiency of energy use
Sdcl Energy Efficiency Income	Renewable Energy Infrastructure	A3	Improving the efficiency of energy use
Smurfit Kappa Group PLC	Materials	В1	Increasing waste treatment and recycling
Softcat PLC	Information Technology	В1	Enhancing digital security
Splunk Inc	Information Technology	A3	Enhancing digital security
St James's Place PLC	Financials	C2	Saving for the future
Technogym SpA	Consumer Discretionary	A3	Enabling healthier lifestyles
TechnoPro Holdings Inc	Industrials	B2	Improving the efficiency of energy use
TerraForm Power Inc	Utilities	A4	Increasing electricity from renewable sources
Thermo Fisher Scientific Inc	Health Care	A3	Enabling innovation in healthcare
Trainline PLC	Consumer Discretionary	B1	Making transport more efficient
Trimble Inc	Information Technology	B2	Improving industrial and agricultural processes
Trupanion Inc	Financials	B1	Insuring a sustainable economy
Unilever PLC	Consumer Staples	C1	Leading ESG management
verisign inc	Information Technology	В3	Connecting people
Visa Inc	Information Technology	B1	Increasing financial resilience
Waste Connections Inc	Industrials	C3	Increasing waste treatment and recycling
Liontrust GF Sustainable Future Global Growth Fund		B2	
Liontrust GF Sustainable Future European Corporate Bond Fund		B2	
Cash	- cash -	- cash -	- cash -



Key risks

Past performance is not a guide to future performance. Do remember that the value of an investment and the income generated from them can fall as well as rise and is not guaranteed, therefore, you may not get back the amount originally invested and potentially risk total loss of capital.

Disclaimer

Issued by Liontrust Fund Partners LLP (2 Savoy Court, London WC2R 0EZ), authorised and regulated in the UK by the Financial Conduct Authority (FRN 518165) to undertake regulated investment business. This document should not be construed as advice for investment in any product or security mentioned, an offer to buy or sell units/shares of Funds mentioned, or a solicitation to purchase securities in any company or investment product. All use of company logos, images or trademarks are for reference purposes only. Examples of stocks are provided for general information only to demonstrate our investment philosophy. It contains information and analysis that is believed to be accurate at the time of publication, but is subject to change without notice. Whilst care has been taken in compiling the content of this document, no representation or warranty, express or implied, is made by Liontrust as to its accuracy or completeness, including for external sources (which may have been used) which have not been verified. It should not be copied, faxed, reproduced, divulged or distributed, in whole or in part, without the express written consent of Liontrust. Always research your own investments and (if you are not a professional or a financial adviser) consult suitability with a regulated financial adviser before investing. 2020.08

